Vice Fund VICEX

Benchmark

Russell 1000 TR USD

Investment Strategy from investment's prospectus The investment seeks long term growth of capital.

The fund invests primarily in equity securities of small, medium and large capitalization companies, which include U.S. issuers and foreign issuers, including those who securities are traded in foreign jurisdictions as well as those whose securities are traded in the United States as American Depositary Receipts ("ADRs"). It normally invests at least 80% of its net assets in equity securities of companies that derive a significant portion of their revenues from alcohol, tobacco, gaming and defense/aerospace. The fund is nondiversified.

Fees and Expenses a	is of 07-30-08		
Prospectus Net Ex	1.75% <i>1.56%</i>		
Prospectus Gross			
Maximum Sales C			
12b-1 Fee		0.25%	
Redemption Fee	1.00%/60 days		
Waiver Data	Туре	Date	%
ExpenseRatio	Contractual	07-31-17	-0.19

Operations and Management

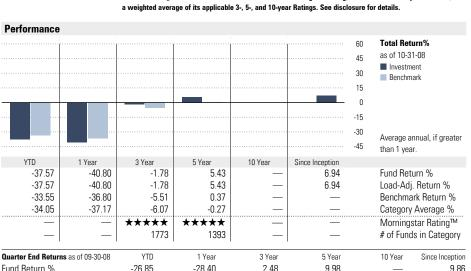
Fund Inception Date Portfolio Manager(s)	08-30-02 Charles L. Norton, CFA Allen R. Gillespie, CFA
Management Company	Mutuals Advisors, Inc.
Telephone	866-264-8783
Web Site	www.vicefund.com

Benchmark Description: Russell 1000 TR USD

Russell 1000 Index: A benchmark that measures the performance of the 1,000 largest companies in the Russell 3000 Index, which represents approximately 92% of the total market capitalization of the Russell 3000 Index.

Category Description: Large Blend

Large-blend funds have portfolios that are fairly representative of the overall stock market in size, growth rates, and price. They tend to invest across the spectrum of U.S. industries and owing to their broad exposure, the funds' returns are often similar to those of the S&P 500 Index.



Morningstar Return

High

Morningstar Risk

9.86

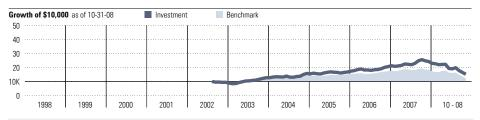
Above Average

Performance Disclosure: The performance data quoted represents past performance and does not guarantee future results. The investment return and principal value of an investment will fluctuate thus an investor's shares, when redeemed, may be worth more or less than their original cost. Current performance may be lower or higher than return data quoted herein.

2.48

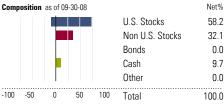
9.98

-28.40



Portfolio Analysis as of 09-30-08

Standardized Return %



Top 10 Holdings as of 09-30-08	% Assets
Philip Morris International Inc	12.09
Lorillard, Inc.	8.83
Diageo PLC ADR	8.11
Lockheed Martin Corporation	6.80
Raytheon Company	5.80
Boeing Company	5.77
Pernod Ricard	5.68
British American Tobacco PLC ADR	5.64
WMS Industries, Inc.	5.43
SABMiller PLC	4.19
Total Number of Stock Holdings	22
Total Number of Bond Holdings	0
Annual Turnover Ratio %	36
Total Fund Assets (\$mil)	96.56

Morningst	ar Style B	ox™	as of 09-30-08	% Mkt Cap
		Large	Giant	36.66
			Large	46.00
		Med	Medium	11.67
		Small	Small	5.66
		≞	Micro	0.00
Value Bler	nd Growth			

Morningstar Sectors as of 09-30-08	Fund%	S&P 500%
Information	0.00	19.33
N Software	0.00	3.95
📙 Hardware	0.00	9.45
🎐 Media	0.00	2.62
Telecommunication	0.00	3.31
Service	15.48	41.14
Healthcare Service	0.00	13.86
🔚 Consumer Service	15.48	7.68
Business Service	0.00	4.88
Financial Service	0.00	14.72
💾 Manufacturing	84.52	39.52
Consumer Goods	56.60	10.94
Industrial Materials	27.92	11.61
Energy	0.00	13.22
🔉 Utilities	0.00	3.75

©2008 Momingstar, Inc., Morningstar Investment Profiles^{3M} 312-696-6000. All rights reserved. The information contained herein: (1) is proprietary to Morningstar and/or its content providers; (2) may not be copied or distributed and (3) is not warranted to be accurate, complete or timely. Neither Morningstar nor its content providers are responsible for any damages or losses arising from any use of information. Past performance is no guarantee of future performance. Visit our investment website at www.morningstar.com



Out of 1773 Large Blend funds. An investment's overall Morningstar Rating, based on its risk-adjusted return, is

Overall Morningstar Rating™

-26.85

Disclosure

Manager Information

1 =	

Charles L. Norton, CFA Principal, GNI Capital

Allen R. Gillespie, CFA

Principal

GNI Capital

Mr. Norton is a Principal of GNI Capital, responsible for portfolio management and investment research for all of the company's managed assets. In addition, he is a regular contributor for RealMoney.com, a financial website published by TheStreet.com, and his columns frequently appear on Yahoo! Finance and MSN Money. Mr. Norton has been a guest on CNBC and Bloomberg Television, and he has been sourced in numerous publications including the New York Times, USA Today, and Kiplinger's Personal Finance. Previously, Mr. Norton had been a Vice President in the Equity Research Department of Gotham Capital

Mr. Gillespie is a Principal of GNI Capital, responsible for portfolio management and investment research for all of the company's managed assets, and he also serves as a Commissioner to the South Carolina Retirement System. Mr. Gillespie authors an investment newsletter, Supernova Stocks, and contributes commentary to StreetInsight.com, a member of TheStreet.com's family of financial websites that is dedicated to the institutional investor. Previously, Mr. Gillespie was a Registered Representative at Robinson-Humphrey and Smith Barney from 1995 until 1997. In 1997, he began managing private client portfolios, and founded Management, a New York-based hedge fund, where he also managed separate long/short equity accounts for wealthy private clients. Prior to his experience on the buy side, Mr. Norton worked in the investment banking division of Smith Barney, where he was an analyst in the Health Care Group, reporting directly to the head of the group. Mr. Norton has a Bachelor of Science in Management degree in Finance from Tulane University's A.B. Freeman School of Business, and is a CFA charterholder. He is a member of the CFA Institute and the Dallas Society of Financial Analysts.

and managed the Blue Ridge Total Return Fund, which was sold to the Colonial Trust Company in 1999. In addition to his advisory work, Mr. Gillespie provided independent research to a New York-based hedge fund. Mr. Gillespie graduated cum laude from Washington & Lee University with a Bachelor of Arts degree in Economics, and he has been granted the Chartered Financial Analyst designation. He is a member of the CFA Institute, the New York Society of Security Analysts, and serves as a Trustee and Chair of the Investment Committee for the Fifth Avenue Presbyterian Church in New York.

Important Disclosures

Growth of 10K disclosure

This chart illustrates the performance of a hypothetical \$10,000 investment made in the Vice Fund on commencement of operations. Assumes reinvestment of capital gains and dividends. This chart is not intended to imply any future performance and represents past performance.

Holdings disclosure

Fund holdings and portfolio allocations are subject to change and are not recommendations to buy or sell any security.

Risk disclosure

The Fund is nondiversified, meaning it may concentrate its assets in fewer individual holdings than a diversified fund. Therefore, the Fund is more exposed to individual stock volatility than a diversified fund. The Fund invests in foreign securities which involve greater volatility and political, economic and currency risks and differences in accounting methods. The Fund invests in smaller companies, which involve additional risks such as limited liquidity and greater volatility.

Prospectus offer

The fund's investment objectives, risk, charges and expenses must be considered carefully before investing. The prospectus contains this and other important information about the investment company, and it may be obtained from www.mutuals.com or by calling shareholder services toll free at 866-264-8783. Read it carefully before investing.

Morningstar Disclosure

For each fund with at least a three-year history, Morningstar calculates a Morningstar Rating[™] (based on a Morningstar Risk-Adjusted Return measure that accounts for variation in a fund's monthly performance, including the effects of sales charges, loads, and redemption fees), placing more emphasis on downward variations and rewarding consistent performance. The top 10% of funds in each category receive 5 stars, the next 22.5% receive 4 stars, the next 35% receive 3 stars, the next 22.5% receive 2 stars and the bottom 10% receive 1 star. (Each share class is counted as a fraction of one fund within this scale and rated separately, which may cause slight variations in the distribution percentages.) Past performance is no guarantee of future results.

This fund is distributed by Quasar Distributors, LLC.

Performance Disclosure

Performance data does not reflect the redemption fee. If reflected, total returns would be reduced.

The fund imposes a 1.00% redemption fee on shares held less than 60 days.

The S&P Index is a broad based unmanaged index of 500 stocks, which is widely recognized as representative of the equity market in general. It is not possible to invest directly in an index.